BEAUFORTIA

BULLETIN ZOOLOGICAL MUSEUM UNIVERSITY OF AMSTERDAM

Vol. 50, no. 10 December 20, 2000

RIVULUS TORRENTICOLA N. SP. (ACTINOPTERYGII: CYPRINODONTIFORMES: RIVULIDAE), A NEW KILLIFISH FROM HIGHLANDS IN THE GUYANA SHIELD

FRANS B.M. VERMEULEN* & ISAÄC J.H. ISBRÜCKER**

**Zoölogisch Museum Amsterdam, Universiteit van Amsterdam, P.O. Box 94766, 1090 GT Amsterdam, The Netherlands

ABSTRACT

Rivulus torrenticola n. sp. is described from small tributaries of the Kamarang River, which itself is a left bank tributary of the Mazaruni River in Guyana. R. torrenticola is a small, non-annual species. Males are distinguished from other Rivulus spp. by their long dorsal, anal and pelvic fins, by their truncate caudal fin and by their two longitudinal, dark lines on the body. Females have rounded fins and dark pigment on the body. They lack a so-called Rivulus-spot. R. torrenticola is reminiscent of R. gransabanae Lasso et al., 1992, with which it was likely encountered around Imbamadai.

INTRODUCTION

The Guyana highlands were visited from 13 January to 7 February 1992, at the end of the dry season. The purpose of this visit was the collection of additional specimens of a *Rivulus* species hitherto unknown to science, captured by Dr Patrick de Rham in 1976. His specimens were deposited in ZMA 115.035 and examined for this paper; they are included in the paratype series. On 23 January the senior author arrived at Kamarang where *R. torrenticola* was collected at once; these specimens were not preserved. Several times during the next five days he collected the Kamarang and Mazaruni rivers up to Imbamadai. *R. torrenticola* was found in three colour variations.

MATERIALS AND METHODS

Part of the material was preserved in the field, other specimens were brought home alive. Preserved specimens were measured with Mututoyo digital dial callipers, which show the measurements in hundredths of millimeters, according to most of the methods used by Hoedeman (1959: 46-47, fig. 22). The differences with his methods are: body depth (BD) taken at the anal fin origin; head depth (HD) taken at the posterior margin of the preoperculum; record of orbital diameter; record of longest anal fin ray and record of longest dorsal fin ray. Measurements are expressed in mm. Fin ray counts were made with a dissecting microscope with light transmitted through the fins. Some specimens were cleared and stained.

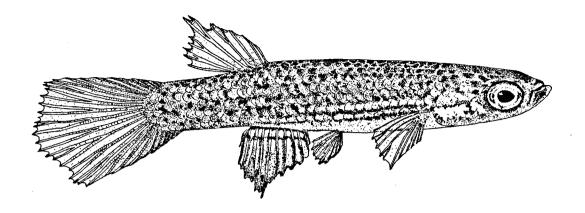


Fig. 1. Rivulus torrenticola n.sp., male.

SYSTEMATICS

Rivulus torrenticola n. sp.

Figs. 1, 2

MATERIAL. - Holotype: ZMA 123.467, male, 28.2 mm, and allotype: ZMA 123.468 female, 28.1 mm: Guyana, Upper Mazaruni Reserve, near Kamarang village, little creek at right bank of the Kamarang River, half a mile up from the landing of the general store of Paul James, 05° 50'20"N 60° 30'58" W, coll. F. B. M. Vermeulen, 25-I-1992, station number GY 92-12.

Paratypes, all from Guyana, Upper Mazaruni Reserve, collected by F. B. M. Vermeulen (unless specified otherwise): ZMA 123.469, male, 27.3 mm; Mazaruni River, right bank, 5 miles upstream from the Kamarang River junction, second rivulet, 05°50'08" N 60° 30'30" W, coll. 26-I-1992, station # GY 92-15; ZMA 123.470, male, 19.5 mm; Mazaruni River, right bank, 3 miles upstream from the Kamarang River junction, Eni-creek, 05°50'05" N 60° 30'38" W, coll. 26-I-1992, station # GY 92-14; ZMA 123.471, male, 25.3 mm, Mazaruni River, left bank, first little creek upstream from Imbamadai village, 05° 50'08" N 60° 20'50" W, coll. 28-I-1992, station # GY 92-21; ZMA 123.472, female, 26.8 mm; ZMA 123.482, 2 males, 22.5-27.7 mm; cleared and stained, Mazaruni River, left bank, second rivulet, 4 miles upstream from Imbamadai village, 05°40'00" N 60° 20'50" W, coll. 28-I-1992, station # GY 92-22; ZMA 123.473, male, 21.3 mm, left bank of Mazaruni River, third rivulet, 7 miles upstream from Imbamadai village, 05°30'55" N 60°20'50" W, coll. 28-I-1992, station # GY 92-23; ZMA 123.474, male, 20.2 mm; ZMA 123.475, female, 19.8 mm; ZMA 123.476, male, 19.7 mm; ZMA 123.477, male, 26.5 mm; ZMA 123.481, 2 juveniles, both 18.1 mm; cleared and stained, Membaru River, second rivulet on right bank from the point where Membaru River tribute the Mazaruni River, 6 miles downstream from Kamarang. 05°50'35" N 60°30'35" W, coll. 24-I-1992, station # GY 92-11; ZMA 123.478, male, 28.6 mm; ZMA 123.479, female, 31.7 mm; ZMA 123.480, female, 31.3 mm, Membaru River, right bank, first rivulet about 2 miles up from the point where Membaru River tribute the Mazaruni River, 05°50'35" N 60° 30'35" W, coll. 24-I-1992, station # GY 92-10; ZMA 115.035, 2 juveniles, 16.0-17.4 mm, tributary to the Membaru River, 05°50' N 60° 30' W, coll. P. de Rham, 13-10-1976 (originally identified as *Rivulus* cf. *frenatus* Eigenmann, 1912).

DIAGNOSIS. - Distinguished from other *Rivulus* species by its small overall size, by its pigmentation characteristics and by the long dorsal, anal and pelvic fins in males.

DESCRIPTION. - A small *Rivulus*. Morphometric data of the holotype, allotype and of 12 paratypes from different localities are given in Table 1. Males have longer dorsal, anal and pelvic fins than females. Some of the larger specimens were preserved after having been kept in aquariums for approximately six months. All have the *e*-type frontal scalation pattern (Hoedeman, 1958: 24, fig. 1c); however, one was damaged and one is juvenile, obscuring the visi-




Fig. 2. Rivulus torrenticola n.sp., female, Membaru River, second rivulet.

bility of head scales.

Specimens from Membaru, raised in aquarium, remained smaller (ca 5 %) and more slender (ca 5%) than those from Kamarang and Imbamadai, which were kept under similar conditions.

Colour in life. - A 'Rivulus-spot' is lacking in this species at all ages in both sexes. Males: head reddish brown to brown; anteriorly grey brown with irregular dark brown spots. From the lower lip a horizontal dark band extends to the distal end of the gill cover, continuing posteriorly as two or three dark brown to black stripes. These stripes reach to just above the insertion of the last anal fin ray. Stripes are more well-defined in younger males than in fully adult ones. Above and between the stripes is a turquoise hue; below the stripes the abdomen is whitish. The gill cover is yellow below, the chin and region around the branchiostegal membrane are whitish. Iris yellow with some brown around the pupil. Dorsal fin almost clear, without markings, with a slight pale red hue and some iridescent colours along its base. A wine red hue on upper and lower parts of the caudal peduncle. Anal fin rays aubergine red, membranes turquoise at the base, fading towards the distal margin. Margin with a thin dark band. Just below the base, a thin aubergine band runs parallel to the body. Caudal fin hyaline with wine

red hue, more intensive red extends along upper and lower parts of the caudal peduncle into the fin. Some specimens show dusky spots in the centre of the caudal fin. Ventral fins dusky green, the first three rays with a dark edge. Pelvic fins are clear.

Females: head and dorsum of body brown to greyish brown. Sides pale yellowish brown. From the insertion of the pelvic fins to the lower part of the base of caudal peduncle, the body has irregular, vague dark brown spots. Abdomen, region of the branchiostegal membrane and chin are whitish. Fins clear. In some specimens the anal fin has a pale marginal band which is less distinct than in males. Unpaired fins roundish, pectoral and pelvic fins shorter than in males.

Colour slides of authentic specimens are at hand, which are soon intended for publication elsewhere.

Colour in alcohol. - Males: head and dorsum of body dark brown, laterally becoming yellowish-brown. Two well marked rows of dark scales from pelvic fin insertions to last ray of anal fin. The upper row fades to irregular dark brown blotches, which extend to the caudal peduncle. Chin, lower half of gill cover and abdomen whitish. Pectoral fins dusky, without markings. Pelvic fins dusky with a brownish margin. Dorsal fin yellowish brown, brown just above its base, the

Table 1. Rivulus torrenticola n. sp. Measurements (in mm) and counts.

Sex holotype allotype paratype paratype Sex male female female female Standard length 35.1 34.4 34.9 39.0 Length of length 1.2 7.3 34.9 39.0 Length of snout 1.0 0.9 1.9 1.6 Eve diameter 2.4 2.7 2.4 3.3 Distance between base of anal fin ray-mideaudal 1.0.5 1.0.6 6.9 1.6 In base 1.0.5 1.0.6 6.9 7.0 Distance between base of anal fin ray-mideaudal 1.0.5 1.0.6 6.9 7.0 In base 1.0.5 1.0.6 6.9 7.0 Greatest width of lead 5.1 4.0 4.5 5.0 Snout to dorsal origin 18.1 11.4 8.0 8.8 Snout to pelvic insertion 1.2.7 1.4.6 8.0 2.0 Snout to pelvic insertion 1.2.7 2.4 2.6 2.6 Gor	female male female male 31.7 20.2 39.0 25.7 8 8 6 5	e paratype female	paratype male	paratype	paratype	paratype	paratype	paratype	paratype	paratype male (juv.)
gth 1984 28.2 28.1 28.6 fellength 35.1 34.4 34.9 34.9 depth of body 6.9 6.5 6.2 6.2 fellower base of 3.3 3.6 3.4 2.7 2.4 allength of head 3.3 3.6 3.4 2.7 2.4 flesty obit space 3.2 2.7 2.6 between base of 3.3 3.6 3.4 2.7 2.4 flesty obit space 3.2 2.7 2.6 between base of 5.8 5.5 6.0 dorsal origin 18.1 17.8 18.6 pelvic insertion 14.7 14.4 8.0 perctoral insertion 7.2 7.2 14.6 followest perctoral insertion 3.2 2.4 4.3 flongest perctoral 5.0 4.8 4.7 flongest perctoral 5.0 4.8 4.7 flongest perctoral 5.0 4.8 4.7 6 dorsal base 2.9 2.5 2.8 flongest perctoral in rays 11 10 11 of perctoral in rays 11 10 10 11 of perctoral in rays 11 10 base 11 10 11 of perctoral in rays 11 10 10 11 of perctoral in rays 11 1 10 11 10 11 of perctoral in rays 11 1 10 11 10 11 of perctoral in rays 11 1 10 11 10 11 10 of perctoral in rays 11 1 10 11 10 11 10 of perctoral in rays 11 1 10 11 10 11 10 of perctoral in rays 11 1 10 11 10 11 10 11 10 11 10 11 10 of perctoral in rays 11 1 10 11 11 10 11 11 10 11 11 10 11 11				female	maic	male	male (juv.)	male	female	
length 35.1 34.4 34.9 depth of bead 7.2 7.3 7.9 7.3 7.9 depth of bedy 6.9 6.5 6.2 6.2 fs mout 1.0 0.9 1.9 1.9 1.0 0.9 1.9 1.9 1.0 0.9 1.9 1.9 1.0 0.9 1.9 1.0 0.9 1.9 1.0 0.0 1.0 1.0 0.0 1.0 1.0 1.0 0.0 1.0 1	•	19.8	19.7	31.3	26.5	27.3	19.5	25.3	26.8	21.3
depth of body 6.9 6.5 6.2 febru of body 6.9 6.5 6.2 febru of snout 1.0 0.9 1.9 1.9 neter 2.4 2.7 2.4 2.7 2.4 silength of head 3.3 3.6 3.4 2.7 2.6 between base of ay-midcaudal 10.5 10.6 6.9 put of caudal 5.8 5.5 6.0 dorsal origin 18.8 18.8 20.0 dorsal origin 18.1 17.8 18.6 pelvic insertion 14.7 14.4 8.0 pectoral insertion 7.2 7.2 14.6 filongest pelvic 3.2 2.4 2.6 1.1 filongest pelvic 3.2 2.4 2.6 6.0 dorsal base 2.9 2.5 2.8 6.0 dorsal lin rays 3.2 2.4 2.6 6.0 dorsal lin rays 11 10 10 11 of pectoral in rays 8 8 8 6 of anal lin rays 11 10 10 11 of pectoral in rays 11 10 10 10 11 of pectoral in rays 11 10 10 11 of pectoral 11 10 10 11 of pectoral 11 10 10 11 11		25.2	24.8	38.8	32.0	34.8	25.3	31.0	33.7	26.9
depth of body 6.9 6.5 6.2 neter 1.0 0.9 1.9 neter 2.4 2.7 2.4 1.9 neter 3.3 3.6 3.4 1.9 neter 3.2 3.2 2.7 2.4 2.4 2.7 2.4 1.9 neter 3.2 3.2 2.7 2.4 2.4 2.7 2.6 between base of ay-midcaudal 10.5 10.6 6.9 pth of caudal 5.8 5.5 6.0 dorsal origin 18.8 18.8 20.0 dorsal origin 18.1 17.8 18.6 pelvic insertion 14.7 14.4 8.0 pectoral insertion 7.2 7.2 14.6 followest pectoral insertion 3.2 2.4 2.6 1.0 followest pectoral 3.2 2.4 2.6 3.7 4.0 dorsal base 2.9 2.5 2.4 2.6 followest pectoral 3.2 2.4 2.6 6.0 dorsal fin rays 8 8 8 6 of anal fin rays 11 10 11 10 11 10 11 10 cl pectoral in rays 11 10 10 11 10 cl pectoral in rays 11 10 10 11 10 cl pectoral in rays 11 10 10 11 10 cl pectoral in rays 11 10 10 11 10 cl pectoral in rays 11 10 10 11 10 cl pectoral in rays 11 10 10 11 10 cl pectoral in rays 11 10 10 11 10 cl pectoral in rays 11 10 10 11 10 cl pectoral in rays 11 10 10 11 10 11 10 cl pectoral in rays 11 10 10 11 10 11 10 cl pectoral in rays 11 10 10 11 10 11 10 cl pectoral in rays 11 10 10 11 11		5.8	5.9	8.0	7.4	7.4	5.2	7.4	6.9	5.5
of snout 1.0 0.9 1.9 neter 2.4 2.7 2.4 al length of head 3.3 3.6 3.4 2.4 leshy orbit space 3.2 2.7 2.6 between base of ay-midcaudal 10.5 10.6 6.9 pth of caudal 5.1 4.0 4.5 i.e	8.1 4.0	4.0	3.6	7.2	5.5	7.0	3.6	6.5	6.5	3.6
al length of head 3.3 3.6 3.4 Ileshy orbit space 3.2 2.7 2.6 between base of 3.2 2.4 2.6 between base of 4.4 3.7 4.0 betcoral insertion 14.7 14.4 8.0 betcoral insertion 7.2 7.2 14.6 betcoral insertion 3.2 2.4 2.6 between base 2.9 2.5 2.8 between base 4.4 3.7 4.0 of bectoral in rays 11 10 11 of pectoral in rays 21 11 10 11 of pectoral in rays 3.7 4.0 of scales from 2.2 31+2 31+2 of scales from 2.2 31+2 31+2	1.6 0.8	1.0	Ξ:	1.5	1.4	6.0	8.0	1.2	1.2	0.7
al length of head 3.3 3.6 3.4 Theshy orbit space 3.2 2.7 2.6 between base of 3.2 2.7 2.6 say-midcaudal 10.5 10.6 6.9 put of caudal 5.1 4.0 4.5 width of head 5.8 5.5 6.0 dorsal origin 18.1 17.8 18.6 pertoral insertion 14.7 14.4 8.0 pertoral insertion 1.2 7.2 14.6 if longest formal and lin rays 1.3 2.4 2.6 of dorsal lin rays 1.1 10 11 of pectoral in rays 2.1 1.1 10 of pectoral in rays 1.1 10 of pectoral in rays 2.1 7 7 of scales from 2.2 1.1 1 of scales from 2.2 1.1 1 of scales from 2.2 1.1 1 of base 3.1 1.1 10 of pectoral in base 1.1 10 of pectoral in	3.3 1.9	1.9	1.7	3.0	2.3	2.9	1.9	2.5	2.8	2.2
'leshy orbit space 3.2 2.7 2.6 between base of ay-midcaudal 10.5 10.6 6.9 pth of caudal 5.1 4.0 4.5 width of head 5.8 5.5 6.0 dorsal origin 18.1 17.8 18.6 pertoral origin 18.1 17.8 18.6 pertoral insertion 1.4.7 14.4 8.0 pertoral insertion 7.2 7.2 14.6 if longest 7.4 4.3 4.2 if longest pelvic 3.2 2.4 2.6 if longest pertoral 5.0 4.8 4.7 if dorsal base 2.9 2.5 2.8 of dorsal fin rays	3.5 2.5	3.0	2.9	3.5	3.2	3.5	5.6	3.4	2.9	2.7
between base of ay-midcaudal 10.5 10.6 6.9 pth of caudal 5.1 4.0 4.5 width of head 5.8 5.5 6.0 dorsal origin 18.1 18.8 18.8 18.8 18.8 18.8 18.8 18.8 18.9 petoral insertion 14.7 14.4 8.0 petoral insertion 17.2 7.2 7.2 14.6 14.8 14.8 14.8 14.8 14.9 14.0 14.0 14.0 14.0 14.0 14.0 14.0 14.0 14.0 14.0 14.0 14.0 14.0 14.0 14.0 14.0 14.0 14.0 14.0 15.0 16.0 16.0 16.0 17.0 18.6 18	3.3 2.3	2.4	2.4	3.9	2.9	3.1	1.8	5.9	3.1	1.6
ay-midcaudal 10.5 10.6 6.9 put of caudal 5.1 4.0 4.5 width of head 5.8 5.5 dorsal origin 18.8 18.8 18.8 18.8 18.8 18.9 petoral insertion 14.7 14.4 8.0 petoral insertion 1.2 7.2 7.2 14.6 follongest 1.3 follongest petoral 3.2 2.4 4.3 4.7 4.7 follongest petoral 5.0 4.8 4.7 6.0 foreal base 2.9 5.0 4.8 4.7 6.0 foreal fin rays 6.0 follongest from 14.1 16.1 17.8 18.8 18.8 19.8 10.8 10.8 11.9 10.1 11.0 11.0 12.0 13.1 14.1 15.0 16.0 17.0 18.0										
the of caudal i. 5.1 4.0 4.5 width of head 5.8 5.5 6.0 dorsal origin 18.8 18.8 20.0 anal origin 18.1 17.8 18.6 pelvic insertion 14.7 14.4 8.0 pectoral insertion 7.2 7.2 14.6 follousest ray of longest pelvic 3.2 2.4 2.6 of longest pectoral 5.0 4.8 4.7 follousest pectoral 5.0 4.8 4.7 of dorsal base 2.9 2.5 2.8 of dorsal fin rays 8 8 8 8 of anal fin rays 11 10 11 of pectoral in rays 11 11 10 11 of pectoral in rays 11 11 10 11 of pectoral in rays 11 11 10 11										
twidth of head 5.1 4.0 4.5 It width of head 5.8 5.5 6.0 o dorsal origin 18.1 17.8 18.6 o perioral insertion 14.7 14.4 8.0 o pectoral insertion 7.2 7.2 14.6 of longest from 5.0 2.9 2.5 2.8 of longest pelvic 3.2 2.4 2.6 of longest pelvic 3.2 2.4 2.6 of longest pelvic 3.2 2.4 4.0 r of dorsal base 4.4 3.7 4.0 r of dorsal fin rays 11 10 11 r of pectoral in rays 11 10 11 r of scales from 11 12 11 r of scales from 11 12 11 r of scales from 11 11 11 r of scales from 11 11 11 11 11 r of scales from 11 11 11 11 11 11 11 11 11 11 11 11 11	7.0 4.6	4.2	4.9	7.2	10.2	10.6	7.7	10.1	9.5	9.3
tr width of head 5.8 5.5 6.0 o dorsal origin 18.8 18.8 20.0 o anal origin 18.1 17.8 18.6 o pervice insertion 14.7 14.4 8.0 o pectoral insertion 7.2 7.2 14.6 of longest in 7.8 4.6 4.3 of longest petoral 3.2 2.4 2.6 of longest petoral 3.2 2.4 2.6 of longest petoral 3.2 2.4 2.6 of longest petoral 3.7 4.8 4.7 of dorsal base 2.9 2.5 2.8 of anal base 4.4 3.7 4.0 if of anal fin rays 11 10 11 if of origin rays 11 11 if										
or dorsal origin 18.8 5.5 6.0 or dorsal origin 18.8 18.8 20.0 or anal origin 18.1 17.8 18.6 or petvic insertion 14.7 14.4 8.0 or pectoral insertion 7.2 7.2 14.6 of longest in 7.8 4.6 4.3 of longest petvic 3.2 2.4 2.6 of longest pectoral 3.2 2.4 2.6 of longest pectoral 5.0 4.8 4.7 of dorsal base 2.9 2.5 2.8 of anal base 4.4 3.7 4.0 if of anal fin rays 11 10 11 if of pectoral in rays 11 11 if of pectoral in rays 11 11 if of pectoral in rays 11 10 11 if of pectoral in rays 11 11 if of pectoral in pase 11 11 if of pectoral in pase 11 11 if of pectoral in rays 11 if of pectoral in rays 11 11 i	5.0 2.8	2.7	2.9	5.1	4.1	5.4	2.8	4.4	4.4	2.7
o dorsal origin 18.8 18.8 20.0 o anal origin 18.1 17.8 18.6 o pelvic insertion 14.7 14.4 8.0 o pectoral insertion 7.2 7.2 14.6 of longest in 7.8 4.6 4.3 of longest pelvic 3.2 2.4 2.6 of longest pectoral 5.0 4.8 4.7 of longest pectoral 5.0 4.8 4.7 of dorsal base 2.9 2.5 2.8 of anal base 4.4 3.7 4.0 r of dorsal fin rays 11 10 11 r of pectoral r of pectoral 1.8 1.5 r of pectoral r of scales from 1.4 1.5 r of scales from 1.4 1.4 1.5	6.4 3.6	3.9	3.9	8.9	5.2	5.9	3.4	5.2	5.7	3.9
o anal origin 18.1 17.8 18.6 o pelvic insertion 14.7 14.4 8.0 o pectoral insertion 7.2 7.2 14.6 of longest in ray 7.8 4.6 4.3 of longest pelvic 3.2 2.4 2.6 of longest pectoral 5.0 4.8 4.7 of longest pectoral 5.0 4.8 4.7 of dorsal base 2.9 2.5 2.8 of anal base 4.4 3.7 4.0 r of dorsal fin rays 11 10 11 r of pectoral 14 15 r of pectoral 5.0 2.4 15 r of pectoral 5.0 14 15 r of pectoral 6.1 17 r of pectoral 7.7 7 7 r of scales from 6.2 19 11 r of scales from 7.8 11 12 12 r of scales from 7.8 11 12 r of scales from 7.8	22.6 14.0	14.3	14.1	21.5	18.5	19.2	12.3	17.4	19.8	14.1
o pelvic insertion 14.7 14.4 8.0 o pectoral insertion 7.2 7.2 14.6 of longest in ray 7.8 4.6 4.3 of longest pelvic 3.2 2.4 4.3 of longest pectoral 5.0 4.8 4.7 of longest pectoral 5.0 4.8 4.7 of anal fin rays 11 10 11 rof pectoral 14 15 rof pectoral 15 rof pectoral 15 rof pectoral 16 rof scales from coardal fin base 17 7 7 7 rof scaled fin base 18 rof scales from coardal fin base 18 rof scales from 5.2 5.2 5.2 5.4 5.5 5.5 5.8 5.8 5.9 5.9 5.9 5.5 5.8 5.9 5.9 5.9 5.9 5.9 5.9 5.9 5.9 5.9 5.9	20.6 12.7	10.4	12.5	19.7	17.3	17.1	12.0	15.9	18.3	13.4
of longest in ray 7.8 4.6 4.3 of longest 7.4 4.3 4.2 of longest 7.4 4.3 4.2 of longest pelvic 3.2 2.4 2.6 of longest pectoral 5.0 4.8 4.7 of dorsal base 2.9 2.5 2.8 of anal base 4.4 3.7 4.0 r. of dorsal fin rays 8 8 8 8 r. of anal fin rays 11 10 11 r. of pectoral 14 14 15 r. of or of scales from caudal fin base 31+2 31+2 31+2		4.5	5.5	15.4	14.1	13.8	9.8	13.1	14.7	10.2
of longest in ray of longest ray of longest pelvic 3.2 3.2 4.4 3.7 6 dorsal base cof dorsal fin rays ar of anal fin rays rof pectoral 3.0 4.8 4.7 6 dorsal fin rays ar of anal fin rays rof pectoral 3.1 4.4 3.7 4.0 11 5.0 5.0 6.0 6.0 6.0 6.0 6.0 6.0 6.0 6.0 6.0 6	16.3 10.3	9.8	10.4	9.7	9.7	7.0	5.3	7.2	7.8	5.8
of longest ray of longest pelvic of longest pectoral of longest pectoral of dorsal base rof dorsal fin rays rof of anal fin rays rof pectoral rof pelvic fin rays rof of seles from ray of seles from of anal fin base 3.4 4.4 3.7 4.0 11 rof pelvic fin rays rof pelvic fin rays rof seales from scaudal fin base 3.1 4.5 4.7 7 7 7 7 7 7 7 7 7 7 7 7										
of longest ray of longest pelvic 3.2 3.2 4.2 of longest pectoral 5.0 4.8 4.7 of dorsal base 2.9 2.5 2.8 of anal base 4.4 3.7 4.0 r of dorsal fin rays 8 8 8 8 8 r of anal fin rays 11 10 11 r of pectoral 14 14 15 r of pelvic fin rays 7 r of scales from ceaudal fin base 11 14 15 17 17 17 18 18 19 19 10 11 10 11 10 11 11 10 11 11 10 11 11	5.0 3.4	3.8	3.4	5.9	5.8	8.3	5.6	5.1	4.3	4.2
of longest pelvic 3.2 2.4 4.2 4.2 of longest pelvic 3.2 2.4 2.6 of longest pectoral 5.0 4.8 4.7 of dorsal base 2.9 2.5 2.8 of anal base 4.4 3.7 4.0 r of dorsal fin rays 8 8 8 r of anal fin rays 11 10 11 rof pectoral 14 14 15 r of pelvic fin rays 7 7 7 7 r of scales from search and fin base 31+2 31+2 31+2										
of longest pelvic 3.2 2.4 2.6 of longest pectoral 5.0 4.8 4.7 of dorsal base 2.9 2.5 2.8 of anal base 4.4 3.7 4.0 rr of dorsal fin rays 8 8 8 rr of anal fin rays 11 10 11 rr of pectoral rr of pectoral rr of pelvic fin rays 7 7 7 rr of scales from readual fin base 31+2 31+2	4.8 4.7	3.9	3.6	5.4	6.9	8.3	4.3	9.9	3.9	5.1
of longest pectoral 5.0 4.8 4.7 of dorsal base 2.9 2.5 2.8 of anal base 4.4 3.7 4.0 of anal base 4.4 3.7 4.0 r of dorsal fin rays 11 10 11 r of pectoral 14 14 15 r of pelvic fin rays 7 7 7 r of scales from 31+2 31+2 31+2										
of longest pectoral 5.0 4.8 4.7 of dorsal base 2.9 2.5 2.8 of anal base 4.4 3.7 4.0 r of dorsal fin rays 8 8 8 r of anal fin rays 11 10 11 r of pectoral 14 14 15 r of pelvic fin rays 7 7 7 r of scales from 11 12 12	2.8 1.9	1.9	2.3	3.0	3.0	3.6	1.8	2.9	2.7	2.2
5.0 4.8 4.7 of dorsal base 2.9 2.5 2.8 of anal base 4.4 3.7 4.0 r of dorsal fin rays 8 8 8 r of anal fin rays 11 10 11 r of pectoral 14 14 15 r of pelvic fin rays 7 7 7 r of scales from 11 12 11										
2.9 2.5 2.8 4.4 3.7 4.0 4.8 8 8 9.8 11 10 11 14 14 15 17 7 7 10 11 15 11		3.1	3.9	5.5	5.1	5.5	3.6	4.3	4.2	4.1
nrays 8 8 8 8 8 rays 11 10 11 10 11 10 11 10 11 10 11 10 11 11	3.1 2.1	2.0	1.6	2.9	5.6	3.0	6.1	2.5	2.3	2.1
8 8 8 8 11 11 11 11 11 11 11 11 11 11 11	4.4 3.1	3.4	2.6	4.3	3.6	4.1	2.7	3.6	3.3	3.1
11 10 11 14 14 15 7 7 7 31+2 31+2 31+2		80	80	8	7	80	8	80	80	8
14 14 15 7 7 7 31+2 31+2 31+2	11 11	=	=	=	10	=	10	=	=	=
14 14 15 7 7 7 31+2 31+2 31+2										
31+2 31+2 31+2	14 14	14	14	14	14	14	14	14	14	14
31+2 31+2 31+2		7	7	7	7	7	7	7	7	7
31+2 31+2 31+2										
	31+2 31+3	32+2	32+2	33+2	31+2	32+2	31+2	31+2	31+2	31+2
en		,	,	•	•	,	•	•	•	
anal and dorsal fin base 9 9 9	6	on.	5	6	ກ	D)	D)	5 0	D)	D)




Fig. 3. Rivulus immaculatus Thomerson et al., 1991, male, sympatric with R. torrenticola n.sp. at Imbamadai; drawing included for comparison.




Fig. 4. Rivulus cf. gransabanae Lasso et al., 1992, male, sympatric with R. torrenticola n.sp. at Kamarang; drawing included for comparison.




Fig. 5. *Rivulus breviceps* Eigenmann, 1909, male, from top of Kaieteur Falls, Potaro River; drawing included for comparison with *R. torrenticola* n.sp. (Drawings by the senior author).

rays blackish. Anal fin yellowish brown with dark pigment just below its base, the rays blackish. Caudal fin pale yellow, the rays blackish.

Females: head and dorsum of body as in males, but bands and lines less distinct. Blotches are present on the entire body. In some specimens these blotches form a pattern, in others they may be virtually absent. All fins dusky, except for the anal fin, which has a dark pattern like in males, but less clear. Dorsal, anal and caudal fins with dark pigment on their rays.

HABITAT. - Rivulus torrenticola was encountered in narrow and shallow streams in the rocky highlands tributing directly to the main rivers. These streams run rapidly during or just after the heavy rains which occur even also during the dry season almost every night and early in the morning. R. torrenticola was the only fish found in the lower sections of these streams, which are heavily shaded and full of rocks and fallen trees.

Rivulus immaculatus Thomerson et al., 1991 (Fig. 3) was found at the type locality of R. torrenticola. This is at the head of the creek, which is a swampy and slow running section, where the people from Kamarang use to do their laundry. This habitat is open and sunny, shallow, with grass and low bushes. In the fast running, strongly shaded, downhill section of this creek, just about a hundred meters downstream, R. immaculatus was not collected whereas R. torrenticola was encountered. They may use to live in separate parts of the stream.

At one spot, R. torrenticola was present in the lower part of such a stream. In the swampy open area on top of the hill it was not found, but R. immaculatus was present there. R. torrenticola was once found together with a small characoid fish, Poecilocharax sp., outside the hill with slow running water.

R. torrenticola was found in small numbers. They reside under leaves, rocks and branches along the edges, at places where current is relatively low. They occur in rain water streams with a sandy or rocky bottom without vegetation. pH values are 4.3-4.9, hardness GH < 1, KH < 1. Where these streams join the river, a shallow dam of sand and mud is being deposited, which forms an obstacle for potential intruders from the river, especially if there is no rain. Temperature in the morning was 21° C. No measurements were taken later in the day, but it is unlikely that temperature fluctuates much. Light hardly penetrates the forest canopy. When kept in captivity the temperature should be between 21°-23° C, while the oxygen level should be high. Breeding this species in captivity was not

R. torrenticola was not found in larger streams. In the latter biotope it might be subject to strong predation. This may be an explanation of the apparently many isolated populations with different colour patterns occurring in a relatively small area. Isolation of such populations is also enhanced by the mountainous area and by the slope of most habitats. During the rainy season the forest floor is not inundated, so these creeks usually remain isolated from each other. The stair like profile of these streams and the daily lack of rain during some hours, prevent potential intruders from entering these extreme habitats. This provides *R. torrenticola* with an unique niche, allowing it to maintain viable populations in spite of a low number of offspring.

DISTRIBUTION. - The area around Kamarang up to Imbamadai. Probably it occurs in the entire Upper Mazaruni district, including the lower Kamarang River most likely up to its source in the Gransabana Savannah in Venezuela. Its occurrence seems to be restricted to small streams with fast running water.

ETYMOLOGY. - The name torrenticola is from the Latin torrens, -entis (masculine) meaning swift or violent stream plus -cola (masculine) meaning dweller, inhabitant, in allusion to its habitat.

DISCUSSION

At Imbamadai R. torrenticola was caught together with R. cf. gransabanae Lasso et al., 1992 (Fig. 4). R. cf. gransabanae has scales and fin rays similar to R. torrenticola. It was found once at station GY 92-21, the second stream at the left bank upstream from Imbamadai (ZMA 123.482). Rivulus cf. gransabanae differs from R. torrenticola by an average higher number of dorsal fin rays. Moreover, it differs in pigment pattern of the sides, which may be absent, and in its somewhat more robust shape of the body. Crossbreeding attempts over a period of six months were unsuccessful. The deep, robust caudal peduncle of R. torrenticola is also present in other species residing in fast running, narrow creeks, e.g., R. breviceps, R. lyricauda and R. gransabanae.

R. torrenticola also shares the deep and robust caudal peduncle, the elongate dorsal, anal and caudal fins and the short snout with R. breviceps Eigenmann, 1909 (Fig. 5), R. lyricauda Thomerson et al., 1991, and with R. gransabanae.

Reproduction is non-annual. Eggs are relatively large (1.9-2.1 mm), they are dark amber.

Development of the eggs proceeds without identifiable diapause and lasts 16-23 days. The number of offspring is low and in the field young were not abundant.

ACKNOWLEDGEMENTS

The senior author would like to extend his thanks to Mr Subhas Chand Paryag for various assistance; to Mr Vishnu Misir, head of the Upper Mazaruni District, for co-operation and for his hospitality; to the Government of Guyana for permission to collect fishes; to his wife Marjan for her untiring companionship; to Dr Patrick de Rham, Lauzanne, Switserland, for communicating field data, to Mr Ruud Wildekamp, Gemert, The Netherlands, for advice; to Mr Jouke van der Zee for clearing and staining some material, to Dr Jamie Thomerson for advise with the manuscript.

REFERENCES

EIGENMANN, C.H., 1909: Report on the expedition to British Guiana of the Indiana University and the Carnegie Museum, 1908. Report No.1: Some new genera and species of fishes from British Guiana. Ann. Carneg. Mus. 6 (1): 4-54.

EIGENMANN, C.H., 1912. The freshwater fishes of British Guiana, including a study of the ecological grouping of species and the relation of the fauna of the plateau to that of the lowlands. Mem. Carneg. Mus. 5: 1-578.

HOEDEMAN, J.J., 1958. The frontal scalation pattern in some groups of toothcarps (Pisces: Cyprinodontiformes). Bull. aquat. Biol. 1 (3): 23-28.

HOEDEMAN, J.J., 1959. Rivulid fishes of Surinam and other Guyanas, with a preliminary review of the genus *Rivulus*. Stud. Faun. Suriname **3** (7): 44-98.

LASSO, C., D.C. TAPHORN & J.E. THOMERSON, 1992. *Rivulus gransabanae*, a new species of killifish from Venezuela (Cyprinodontiformes: Rivulidae). Ichthyol. Explor. Freshwaters **2** (4): 297-303.

THOMERSON, J.E., H.O. BERKENKAMP & D.C. TAPHORN, 1991. *Rivulus lyricauda*, a new species from the Guyana Shield in eastern Venezuela (Cyprinodontiformes; Rivulidae). Ichthyol. Explor. Freshwaters 1 (4): 289-294.

THOMERSON, J.E., L.G. NICO & D.C. TAPHORN, 1991: Rivulus immaculatus, a new killifish from Venezuela (Cyprinodontiformes; Rivulidae). - Copeia **1991** (2): 323-328.

Received: January 24, 2000